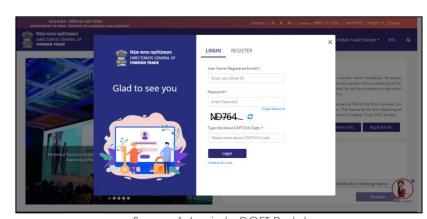
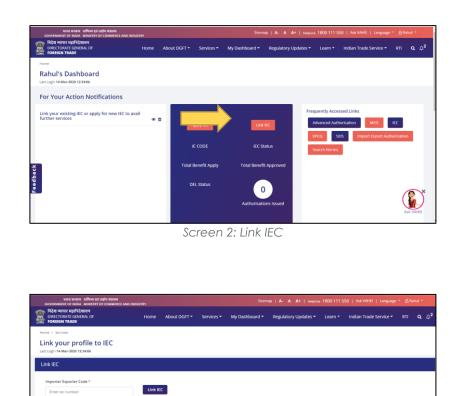
## DIRECTORATE GENERAL FOREIGN TRADE (DGFT) IMPORTER EXPORTER CODE (IEC) LINKING



Screen 1: Login to DGFT Portal



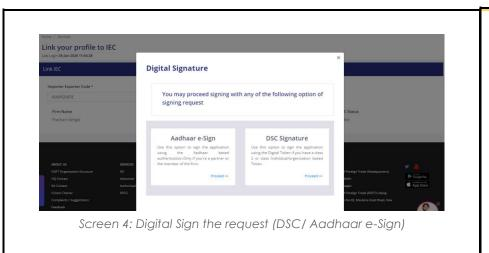
Screen 3: Link IEC Page – Enter IEC

## YOU NEED:

- 1. DGFT Portal Login Credentials (After Portal Registration)
- DSC Type 2 or Type 3 IEC Based / Aadhaar for Proprietor or Director/Partner of the Firm.

## **STEPS TO LINK:**

- Visit the DGFT website and login in to the portal with valid credentials.
- Proceed with Link IEC process by clicking on "Link IEC" button on dashboard or from Menu "My Dashboard -> Importer Exporter Code (IEC) ->Link your profile to IEC".
- 3. Enter your IEC number which you want to link to your profile in Importer Exporter Code field and then click on Link IEC.



- 4. On click of Link IEC button the IEC number is validated and Digital signature window is opened in a Pop-Up.
- 5. Select an Option and Proceed with Signing.

## AFTER LINKING:

Once the IEC is linked Importer/Exporter to the IEC. The user shall be able to

- a) See the IEC Details.
- b) Modify the IEC Details/Profile.
- c) View and Print IEC Certificate

GOVERNMENT OF INDEA MINISTRY OF COMMU विदेश व्यापार गहानिदेशालय DIRECTORATE GENERAL OF FOREIGN TRADE	RCE AND INDUSTRY Horne	About DGFT -	Services <del>-</del>	My Dashboard <del>-</del>	Regulatory Update		Indian Trade Service	
Home Rahul's Dashboard Last Login 14 Mier 2020 13:45:41								
For Your Action Notification	ons						My IEC	Mana
Link your existing IEC or apply for ner further services	w IEC to avail 👁 🕻			X FIRMS Vali IEC Sta	d	Frequently Acce Advanced Auti EPCG S		Autho
a c x		Total	<b>O</b> Benefit Apply	0 Total Benefit	Approved	Search Norms		
		D	<b>Y</b> EL Status	0 Authorisation	ns Issued			
	Scree	n 5: Up	oon Su	ccessfu	l Linking	ļ		